© CONTEC Ver.1.07

Desktop PANEL-PC 970 Series Fanless, Atom E3845, 10.1" WXGA HDD, Win7 Pro, DC input, UPS

PT-970



* Specifications, color and design of the products are subject to change without notice.

Features

Installable computer with desktop-type touch panel

A panel computer equipped with a 10.1-inch (WXGA 1280 \times 800) touch panel display that can either be mounted on a desktop using rubber feet (included) or screwed to a device, fixing it like an embedded computer. The angle of the display can be adjusted, and it is possible to close the display like a laptop computer by pressing forward 90°

Safe even if power is interrupted. UPS backup power supply, OS automatic shutdown function

A backup power supply (nickel-metal hydride secondary battery) is built-in to the computer, protecting the system from sudden shutdown caused by unintended power interruption such as a power outage and momentary blackout. OS automatic shutdown utility software is also included.

Abundant expansion interface matched with device incorporation Equipped with an abundant interface, including USB2.0 \times 5, LAN \times 2, and COM (RS-232C) \times 3. Peripheral equipment for professional use, such as barcode readers or thermal printers, can be connected directly. Storage can also be easily exchanged from the side.

Slitless/fanless design that reduces maintenance work

There is no need to worry about the intrusion of dust or foreign objects, and the use of parts that degrade over time is minimized to facilitate maintenance.

Remote power management function to reduce operation tasks Supports system startup by external device over network (Wake-on-LAN), by general purpose input (power on by GPI), and by modem reception (power on by ring). It encourages significant labor saving in operation.

A wide range of power supplies (10.8 - 31.2VDC) supported

As the product supports a wide range of power (10.8 - 31.2VDC), it can be used in a variety of power environments. The separately available AC adapter adds support for 100 - 240VAC power.

This product is a liquid crystal integrated all-in-one computer, equipped with a 10.1-inch (WXGA 1280 \times 800) touch panel display. It can be used for a wide range of applications, including as a control panel for medical devices or test equipment instead of a PC, or as a desk-mounted touchtype reception or authentication terminal.

This product is equipped with a built-in UPS battery that can operate for 5 minutes or more in the case of power failure such as a power outage and momentary blackout, contributing to improved system stability and reliability by being able to automatically shut down the OS using the included utility software.

Additionally, the angle of the display can be adjusted, and if pressed forward 90° the display can be closed completely, much like a laptop computer. In addition to desktop mounting using rubber feet (included), the product can be screwed to a device, fixing it like an embedded computer.

- * The contents in this document are subject to change without notice.
- * Visit the CONTEC website to check the latest details.
- * Visit the CONTEC website to check the latest OS.
- * The information in the data sheets is as of June 2022.

Specification

Function specification <1/2>

Model		PT-970W10WDT-DCxxxxx	
CPU		Intel® Atom™ Processor E3845 1.91GHz	
BIOS		BIOS (mfd. by AMI)	
Memory		4GB, PC3L-10600(DDR3L 1333) ECC, On Board	
Graphic		Intel® HD Graphics (built-in CPU)	
LCD type	LCD type	10.1-inch TFT color LCD, WXGA (1280 x 800)	
	Backlight	LED method, The ON/OFF software can control.	
Touch panel	Resolution	WXGA (1280 x 800)	
	Detection method	Resistive-film analog type	
	Connection	Internal serial port	
Audio		HD Audio compliant	
Speaker		Internal piezoelectric speaker (monaural)	
SATA *1		1 slot (2.5" S-ATA slot)	
		PT-970W10WDT-DC71xxx: Built-in HDD (500GB, 1 partition)	
LAN *2		PT-970W10WDT-DC71xxx: Built-in HDD (500GB, 1 partition) PT-970W10WDT-DC74xxx: Built-in SSD (256GB, 1 partition)	
USB		USB 2.0 compliant 5 port	
Serial I/F		RS-232C (general-purpose): Sport (two of the ports is used for internal) Baud rate: 50 - 115,200bps	
Hardware monitoring		Monitoring CPU temperature, power voltage	
Watchdog timer		Software programmable ,255 level (1sec - 255sec) Time up allows reset	
RTC/CMOS		Lithium backup battery life: 10 years or more. The real-time clock is accurate within ±3 minutes (at 25°C) per month	
Power Management		Power management setup via BIOS, Wake On LAN, Supports ACPI Power management	
Secutity (TPM)		TCG TPM2.0	

^{*1:} The capacity of CFast is a value when 1GB is calculated by 1 billion bytes. The capacity that can be recognized from OS might be displayed fewer than an actual value.

PT-970W10WDT-DCxxxxxx



Function specification <2/2>

Model		PT-970W10WDT-DCxxxxxx
nterface		
Audio		Internal piezoelectric speaker (monaural)
SATA		1 slot (2.5" SATA HDD bay), PT-970W10WDT-DC712211: Built-in HDD (500GB, 1 partition) *1
LAN		2 port (RJ-45 connector)
USB		USB2.0 compliant 5port (TYPE-A connector x 5)
RS-232C		3 port (9pin D-SUB connector [male])
Power supply	,	<u> </u>
Rated input voltage		12 - 24VDC
Range of input voltage		10.8 - 31.2VDC
Power consumption		12V 3.2A, 24V 1.6A
External device power supply		SATA I/F: +5VDC 1A
capacity JPS Battery		USB2.0 I/F: +5V: 2.5A (500mA x 5) *2
Type		Ni-MH battery
Nominal vo	ltago	6V
		1.000mAh
Nominal capacity		Over 5 minutes
Backup time Physical dimensions		254.0(W) x 130.0(D) x 228.6(H) (No protrusions)
Pnysical dimensions (mm)		234.0(VV) X 130.0(D) X 220.0(H) (NO PIOUUSIOIS)
Weight		About 2.0kg
Ambient spec	ifications	
Operating temperature *3		0 - 35°C
Storage temperature *4		-10 - 50°C (within 30 days) -10 - 40°C (within 90 days) -10 - 30°C (within 1year)
Humidity		10 - 85%RH (No condensation)
Floating du	st particles	Not to be excessive
Corrosive gases		None
Line-noise	Line noise	AC line $/\pm 2$ kV *5, Signal line $/\pm 1$ kV (IEC61000-4-4 Level 3, EN61000-4-4 Level 3)
resistance	Static electricity resistance	Contact discharge / ±4kV (IEC61000-4-2 Level 2, EN61000-4-2 Level 2) Atmospheric discharge / ±8kV (IEC61000-4-2 Level 3, EN61000-4-2 Level 3
Vibration resistance	Sweep resistance	PT-970W10WDT-DC71xxx: 10 - 50Hz/0.5G 25 min. each in x, y, and z directions (JIS C60068-2-6compliant, IEC60068-2-6-compliant) PT-970W10WDT-DC74xxx: 10 - 50Hz/semi-amplitude 0.375 57 - 150Hz/1.0G 40 min. each in x, y, and z directions (JIS C60068-2-6compliant, IEC60068-2-6-compliant)
Impact resistance		10G, half-sine shock for 11 ms in x, y, and z directions (JIS C60068-2-27-compliant, IEC60068-2-27-compliant)
Grounding		Class D grounding, SG-FG / continuity
Standard		VCCI Class A, FCC Class A, CE Marking (EMC Directive Class A, RoHS Directive), UKCA

- *2: When the battery is operated, the power supply to the rear 4 USB ports is stopped.
 *3: For more details on this, please refer to chapter 3, "Installation Requirements".
- Storing in high temperature environments for long periods of time greatly affects the life of the nickel-metal hydride secondary battery. Make sure to store at the lowest temperature possible.

AC Adapter specifications

Requirement	Description
Power supply space	
Rated input voltage	100VAC to 240VAC (continuous input), 50 to 60Hz
Permissible input voltage	90VAC to 264VAC (continuous input), 50 to 60Hz
Input current	1.7A Max. (AC IN 90V)
Rated output voltage	+19VDC ±5%
Rated output current	3.42A (Max.)
Permissible momentary blackout	5ms or less
Dielectric strength (between Input P and S)	3.0kVAC for one minute
Insulation resistance (between P and S)	Greater than 20MΩ (500VDC)
Construction	
Length of cable	AC Power cable: 1.8m, DC cable: 1.2m
Input Plug Shape	AC Code: IEC60320-C5 AC Inlet: IEC60320-C6
External dimensions (mm)	46 (W) x 108 (D) x 30 (H) (not include projection of cable)
Weight	Main body: 210g, AC power cable: 180g
MTBF *5	100,000H (temperature 25 °C)

Estimates of MTBF and Longevity are not guaranteed but are for reference only.

List of Option

AC adapter

ACAP19-01: AC adapter (Input: 100-240VAC,

Output: 19VDC 3.42A)

Screen protective sheets

IPC-CV10W-AV: 10.1-inch Anti-bacterial/Anti-viral Screen Protective

Sheet (3 Piece Set)

Keyboard

PC-KB-WHT USB slim keyboard for PC

⚠ CAUTION

- If a product other than our optional one is used, the normal operation may be impaired or the functions may be limited.
- Always check the visibility and operability of the protective sheet before using it.
- Information about the option products, see the Contec's website

Packing List

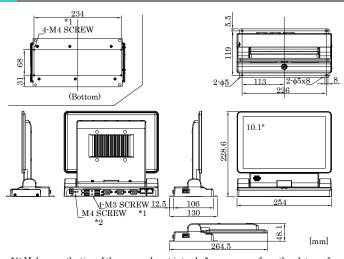
PC ...1 M3 screw ...4 AC adapter ... 1 Serial Number Label ...1 AC cable *1*2 ...1 Product guide ...1 Rubber foot...4 IPC Precaution List ...1 M4 screw ...1 Warranty Certificate ...1

- This AC power cable is for the voltage of the 100VAC or less.

 In the case that the voltage that this cable uses do not match you need to prepare other cable particularly.

 Do not use this AC power cable with any devices except for an attached AC adapter.

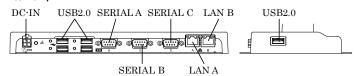
Physical Dimensions



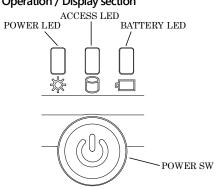
*1: Make sure the tips of the screws do not intrude 5 mm or more from the plate surface. *2: Make sure the tips of the screws do not intrude 8 mm or more from the plate surface.

Component Name

External I/F



Operation / Display section



Name	Function	
POWER LED	Power ON display LED	
BATTERY LED	Battery Status LED	
ACCESS LED	HDD access display LED	
DC-IN	DC power input connector	
POWER-SW	Power switch	
SPEAKER	Piezoelectric speaker	
USB2.0	USB2.0 port TYPE-A connector x 5	
LAN A	Ethernet 1000BASE-T/100BASE-TX/10BASE-T RJ-45 connector	
LAN B	Ethernet 1000BASE-T/100BASE-TX/10BASE-T RJ-45 connector	
SERIAL A	Serial port A connector (9pin D-SUB, male)	
SERIAL B	Serial port B connector (9pin D-SUB, male)	
SERIAL C	Serial port C connector (9pin D-SUB, male)	

PT-970W10WDT-DCxxxxxx



Model

- OS-installed model with Intel Atom Processor E3845 1.91GHz

PT-970W10WDT-DC712211

(Memory 4GB, ECC, Windows 7 Professional for Embedded Systems 32bit (Japanese), HDD 500GB)

PT-970W10WDT-DC 711724

(Memory 4GB, ECC, Windows 10 IoT Enterprise LTSB 2016 64bit (Japanese, English, Chinese, Korean), HDD 500GB)

PT-970W10WDT-DC 741724

(Memory 4GB, ECC, Windows 10 IoT Enterprise LTSB 2016 64bit (Japanese, English, Chinese, Korean), SSD 256GB)

PT-970W10WDT-DCxxxxxx