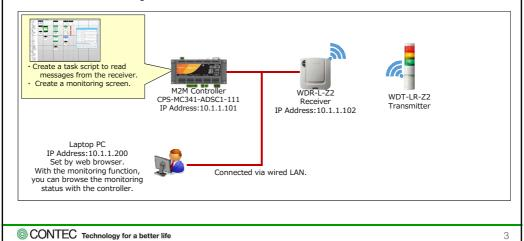


Device list for Test AirGRID WDR-L-Z2 **PATLITE** 165172 Receiver AirGrid WDT-5LR-RZ2 PATLITE 58C232FFFE576754 Transmitter M2M Controller CPS-M341-ADSC1 CONTEC FKRKS19000114 Network HUB Laptop PC ONTEC Technology for a better life

Connection state

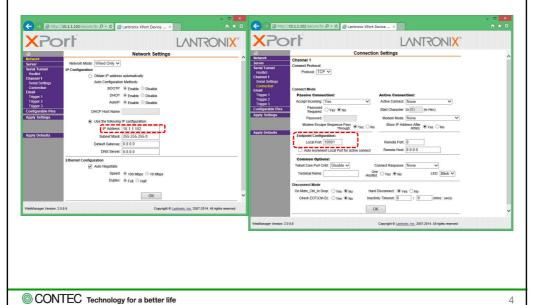
Overviev

AirGRID Receiver(WDR-L-Z2), M2M controller and Laptop PC are connected via wired LAN as below. WDR-L-Z2 receives the signal tower's LED status of AirGRID transmitter(WDT-LR-Z2) by wireless ZigBee technology. On Laptop PC(or Tablet PC) the customer can monitor the LED's status through M2M controller which asks WDR-L-Z2 the current LED's status with Web browser like Google Chrom or Microsoft IE.

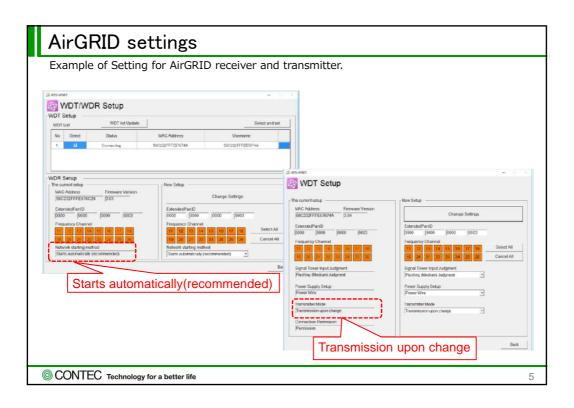


Network setting for WDR-L-Z2 Receiver

Confirm the setting state of IP address and port number for receiver.



2

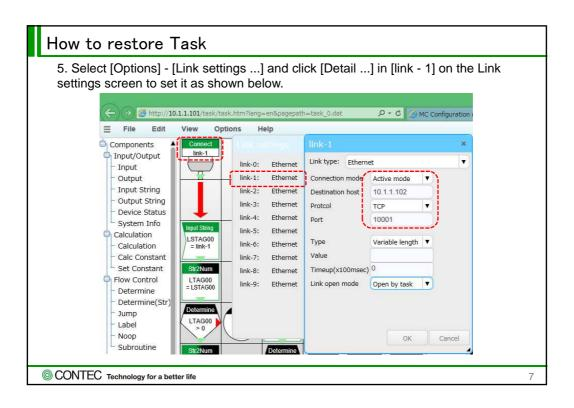


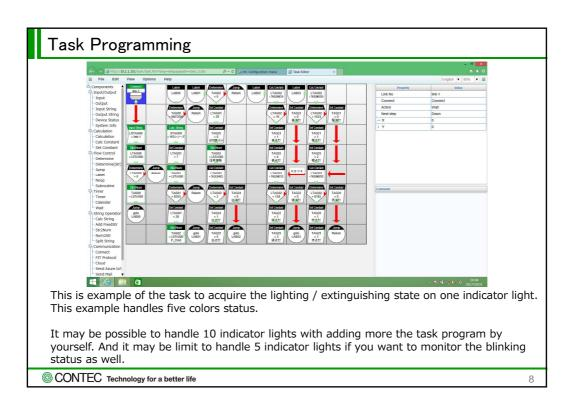
How to restore Task on M2M Controller(CONPROSYS)

- 1. Open M2M Controller with Web Browser on Laptop PC.
- 2. Login to M2M Controller setting menu
- 3. Select [File]—[Open from local disk...] on the Task edit
- 4. Select "xxxxxxx.dat" file from the folder where you extracted the downloaded file, and click [Open].

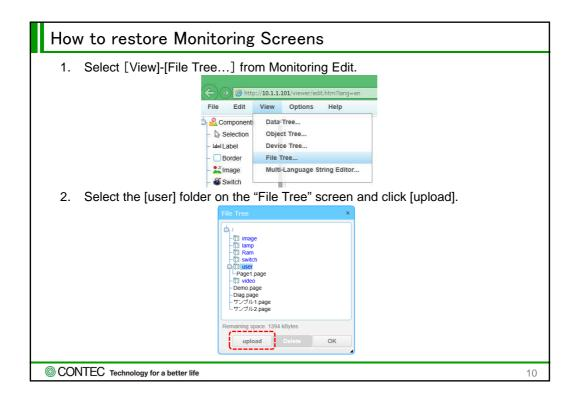
CONTEC Technology for a better life


6





The meaning of TAG			
TAG	The meaning of TAG	Data	
TAG20	Red lighting state.	1:on 0:off	
TAG21	Orange lighting state.	1:on 0:off	
TAG22	Green lighting state.	1:on 0:off	
TAG23	Blue lighting state.	1:on 0:off	
TAG24	White lighting state.	1:on 0:off	
TAG25	The whole status of indicator light	0:off 1:Red 2:Orange 3:Green 4:Blue 5:White When several color lights are turned on at the same time, a small number is set.	
© CONTEC Technology for a better life			9





How to restore Monitoring Screens

4. Select [File]-[Open from local disk...] from Monitoring Edit.



5. Select "xxxxxxx.page" from the folder where you extracted the downloaded file, and click [Open].

ONTEC Technology for a better life

12

